

hemuse

Today you are going to become a certified Loc Beast!



but first ... who am!?



Here's how we are going to flow today



Boho, Luxe, Gypsy & Island locs

Session 1 Bog Secured

- Client Prep & Products
- Client Consultations Online & In Person
- Parting & Edge Care
- Luxe Locs & Island Locs
- Boho & Gypsy Locs
- Ombre Locs & Color Mixing
- Touch Up
- Take Down



Sesion 1 Stort

Seve dimed Prepa Girla Prepla

- Remove Hair from all Packets
- Comb All Hair Out
- Set up salon station with tools & Products
- Get the snacks ready

Set Up








Set Up



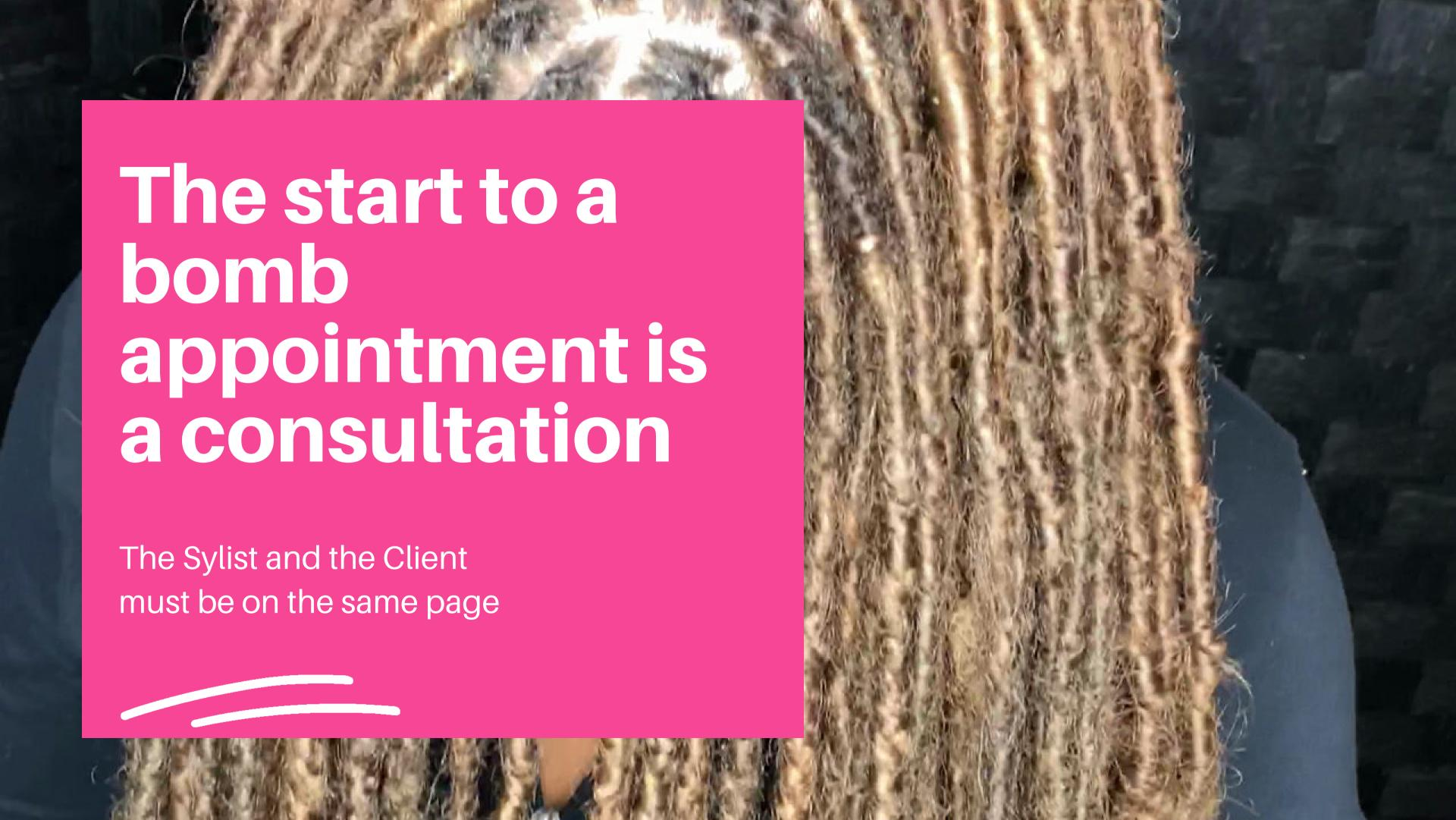
Products












There are two consultations that must happen; online - during booking (more on this later) & before the start of the appointment.

Consultation Questions

- Do you have any questions about your appointment today?
- Have you had locs before and what was your experience?
- Are there any areas of your hair you are concerned about?
- Here is the plan for your appointment today (detail plans for their appointment)

Next, Assess the hair

- Check for any hair damage and politely point it out
- Check to ensure the hair is clean



Let's talk about damaged hair

Handling Relaxed hair

• If a client's hair has been relaxed within the last 4 weeks, it is not best practice to install locs or braids. This is covered in the online consultation (more on that later)

- 4 packs of Crochet Har
- 3 Packs of wrapping hair
- To be safe I always purchase 5 packs of crochet hair and 4 packs of wrapping hair.
- When completing extended locs, you would double the amount (more on that later)

Luxe Locs & Island Locs

- Luxe Locs think Lisa Bonet Locs, shiny, flexible and super soft.
- Island Locs- very similar to luxe locs without the sheen. This is the smallest loc type and can pass as mini locs.





Boho & Gypsy Loss

- Boho Locs think Megan Goode locs, this loc type is the coarser loc type, with little to no sheen.
- Gypsy Locs- Boho locs with human hair ends and human hair flowing throughout.





Ombre & Color Mixing

- Mixing Colors and creating highlights without the tacky look of random pop up colors.









• EXTENDING LOCS TO LONG LENGTHS

TOUCH UPS

- Touch ups can be performed on the perimeter or the entire head.
- Touch ups are usually done 2 months after the initial install.
- No more than 2 touch ups should be performed on an install.

Performing Takedowns

 You have the option to perform take downs or you can send clients an instructional video.

Questions